FEATURES AND SPECIFICATIONS

Features and Benefits

- Utilizes standard MT ferrule as the optical interface providing up to 96 fiber interconnects
- Patented dual shutter design for dust and eye safety protection
- Generous mechanical float in the horizontal axis (X), vertical axis (Y), and depth axis (Z)
- Compatible with Molex's FlexPlane[™] optical flex circuit technology
- Removable alignment pins allow complete cleaning of the male MT ferrule end face

Reference Information
Mounting Style: Rivet or Screw

Housing: UL V-0



Olex HBMT™ MT High Density Backplane Interconnect System



With the versatility of an edge card connector, the HBMT™MT High Density Backplane provides a smooth transition from pc board components to the backplane. Utilizing a standard MT ferrule as the optical interface, the HBMT provides up to 96 fiber interconnects. It is ideal for connecting backplanes and cross connect systems in computing equipment, telecommunication equipment including transmitters, switches, multiplexers and demultiplexers. Together with Molex's FlexPlane Optical Flex Circuitry System, the High Density

Backplane MT provides a total optical backplane solution. The Molex Backplane MT features a blind-mate interface for easy insertion, removal and exchange of the daughter card without disrupting the input/output ports or associated cabling. It is designed to meet the requirements of Telcordia GR-1435-CORE. This backplane system has a low-profile 6.00mm (.236") backplane fiber and a 14.80mm (.583") maximum height, ensuring compatability with 20.00mm (.787") card spacing and European ETSI rack standards.

The HBMT uses a single housing that can contain up to four MT ferrules and can be configured for either multimode or single mode ribbon fiber. The system also supports the MT low loss and 24 fiber MT ferrule technology, offering improved performance and density. RJ-45 mechanical latching provides easy insertion of individual terminated MT ferrules. A patented dual shutter design offers dust and eye safety protection.

ORDERING INFORMATION

HBMT Daughtercard Connectors

	The standard of the standard o								
ſ					Dimensions				
	Part No.	Mounting	Float	Plating	A	В	С	Mates With	
	86105-0100	Rivet	No	No	1.457" (37.00mm)	0.135" (3.43mm)	0.275" (6.98mm)	86105-0000, 86105-1000	
ſ	86105-1100	Screw	No	No	1.457" (37.00mm)	0.135" (3.43mm)	0.275" (6.98mm)	86105-0000, 86105-1000	
ſ	86105-2100	Screw	Yes	No	1.497" (38.00mm)	0.090" (2.29mm)	0.295" (7.49mm)	86105-0000, 86105-1000, 86105-2000	
Γ	86105-2300	Screw	Yes	Yes	1.497" (38.00mm)	0.090" (2.29mm)	0.295" (7.49mm)	86105-2200	

HBMT Backplane Adapters

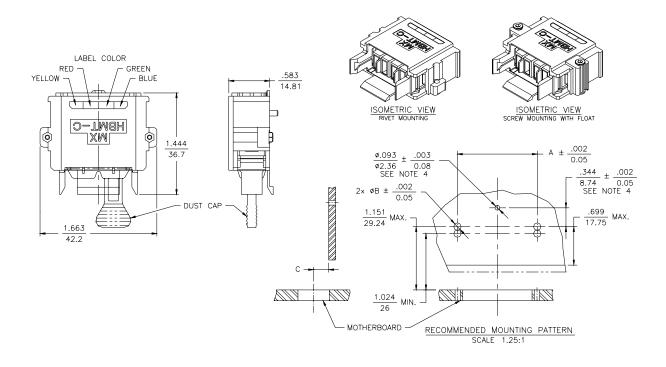
Part No.	Mounting	Float	Plating	Α	В	С	D When E < 0.158mm (4")	D When E \geq 0.158mm (4")	Mates With
86105-0000	Rivet	Yes	No	1.263" (32.08mm)	0.570" (14.48mm)	0.095" (2.41mm)	0.367" (9.32mm)-E	0.209" (5.31mm)	86105-0100, 86105-1100, 86105-2100
86105-1000	Screw	Yes	No	1.263" (32.08mm)	0.570" (14.48mm)	0.090" (2.29mm)	0.417" (10.59mm)-E	0.259" (6.58mm)	86105-0100, 86105-1100, 86105-2100
86105-2000	Screw	No	No	1.233" (31.32mm)	0.540" (13.72mm)	0.090" (2.29mm)	0.417" (10.59mm)-E	0.259" (6.58mm)	86105-2100
86105-2200	Screw	No	Yes	1.233" (31.32mm)	0.540" (13.72mm)	0.090" (2.29mm)	0.417" (10.59mm)-E	0.259" (6.58mm)	86105-2300

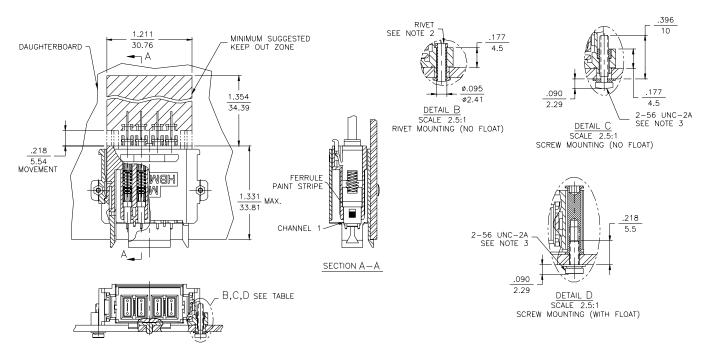
OPTICAL PERFORMANCE SPECIFICATIONS

Characteristics	Units	Minimum	Average	Maximum	Comments
Insertion Loss: 9/125µm Singlemode Fiber 62.5/125µm Multimode Fiber 9/125µm Enhanced Singlemode 8 Fiber	dB dB dB		0.35 0.3 0.14	0.75 0.75 0.45	
Return Loss: Singlemode	dB			<60	Angle Polish
Temperature Range	°C	-40		+80	40 Cycles, 0.05 dB Maximum Change
Durability	dB			<0.2	1000 Mate/Unmate Cycles



HBMT DAUGHTERCARD HOUSING

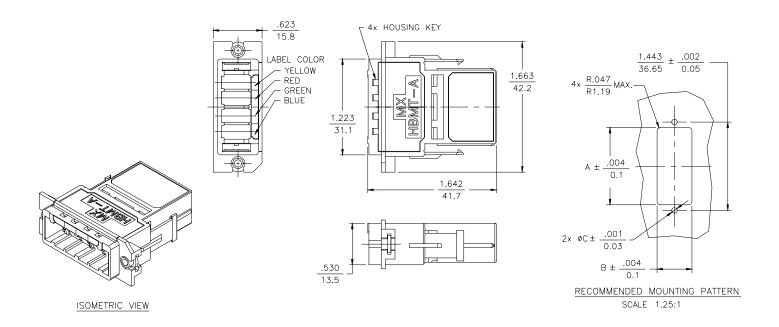


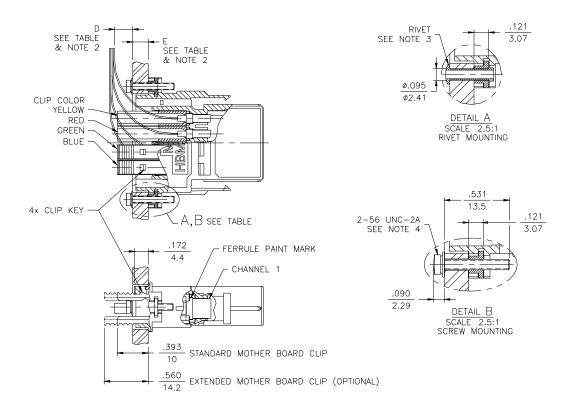


All Dimensions in INCHES



HBMT MOTHERBOARD HOUSING





All Dimensions in INCHES mm